

Border Lite

PROJECT:	
TYPE:	
SOURCE:	
NOTES:	

PURELED SPECIFICATIONS (€ (UL) US



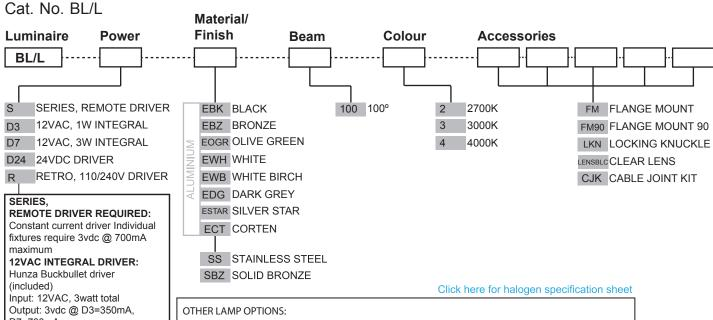
LED Chip	Cree XPG-3 Plug and Play field replaceable LED board
Luminaire Output Per Head	120 Lumens @ 700mA (2 watts), delivered from luminaire with unobstructed beam.
Lumens Per Watt	60 Lumens minimum @ 2 watts, delivered from luminaire with unobstructed beam
CRI (3000K)	90+
Colour Temperatures	2700K, 3000K, 4000K
Beam Angles	100 degrees
Ingress Protection	IP56/IP66

Warranty	Electronics = 5 years Body Cop/SS = 10 years Body Aluminium = 5 years
Standards	AS/NZS 61046 cUL 1838, 2108 CSA C22.2 No.250.7, No.250.0-08 CE



PRODUCT CONFIGURATION

Please fill in appropriate codes into boxes provided



D7=700mA

110/240VAC RETRO DRIVER:

Input: 120/240vac, 3 watt total (included)

Output: 3vdc, 700mA (non dimming)

24VDC DRIVER:

Input: 24vdc.

Output: 18vdc @ 700mA constant

current (non dimming) Note: not for USA.

BL/H - G4 Halogen 12V Lamp

BL/GL - G4 LED Retrofit 12V Lamp (lamps vary by market - please refer to supplier for details)

Click here for 240v Remote Power Supply Guidance Charts Click here for USA Remote Power Supply Guidance Charts

New Zealand

LUMINAIRE CONSTRUCTION

CNC machined from one of the following metals:

Aluminium

Head: virgin high corrosion resistant CC401 low copper aluminium alloy, with chromate substrate and high UV resistant polyester powder coat. Pole: aluminium 38mm (1½") tube.

Colours:

Black, Bronze, Silver Star, White, White Birch, Olive Green, Dark Grey, Corten.

Copper/Solid Bronze

Head: cast from LG2 bronze. Pole: solid copper 38mm (1½") tube.

316 Stainless Steel

Head: cast from 316 stainless steel. Pole: 316 stainless steel 38mm (1½") tube.

Knuckles:

Aluminium and Copper luminaires - 360° rotation and 0-90° elevation, solid brass with anti rust spring.

Stainless Steel luminaires - 360° rotation and 0-90° elevation, full stainless steel construction.

Lens:

3mm frosted shatter resistant glass. Lifetime Warranty.

Gaskets:

Silicone, iron impregnated 220°C (428°F).

Mounting

The pole 800mm (31½") is directly mounted into the earth or concrete. Flange Mount option is available for hard surfaces

Luminaire Weight:

Low voltage

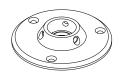
Alum: 0.800kg (1lb 12oz) Cop/SBZ: 1.700kg (3lb 12oz)

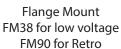
SS: 1.600kg (3lb 8oz)

Retro™

Alum: 2.000kg (4lb 7oz) Cop/SBZ: 3.400kg (7lb 8oz) SS: 3.150kg (6lb 15oz)

ACCESSORIES



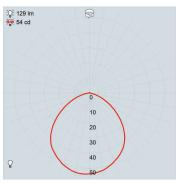




Locking Knuckle

BEAM ANGLES

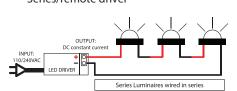
IES files available for download: hunzalighting.com/downloads



FWHM frosted lens

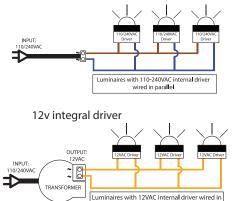
WIRING GUIDE

Series/remote driver



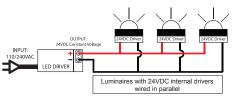
Diagrams are a guide only, wire colours and polarity may change depending on fixture and country

110/240v integral driver



Available for download: hunzalighting.com/downloads

24vdc integral driver



Specifications may change without notification

Aug 2017



HUNZA FACTORY

130 Felton Mathew Ave Saint Johns Auckland 1072 New Zealand Ph: +64-9-528 9471 Fax: +64-9-528 9361 hunza@hunza.co.nz www.hunzalighting.com INTERNATIONAL CONTACTS: http://www.hunzalighting.com/contact.php This document contains proprietary information of Hurza. Its receipt or possession doe not convey any rights to reproduce or disclose its content.