

Down Lite

PROJECT:	
TYPE:	
SOURCE:	
NOTES:	

PURELED SPECIFICATIONS (€

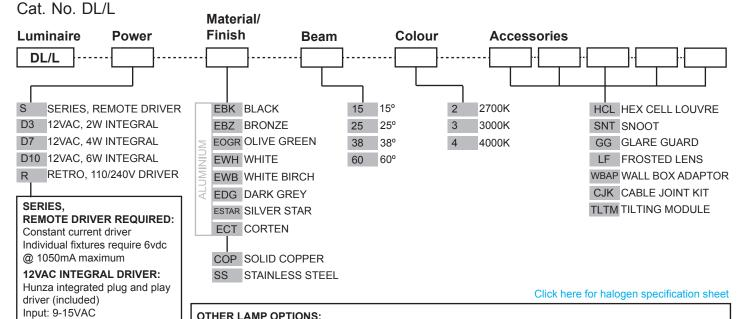
C (ÅF)	US
LISTED	

LED Chip	Cree XHP-50-2 Plug and Play field replaceable LED board
Luminaire Output	600 Lumens @ 1050mA (6 watts), 420 Lumens @ 700mA (4 watts), 240 Lumens @ 350mA (2 watts), delivered from luminaire with unobstructed beam.
Lumens Per Watt	100 Lumens minimum @ 6 watts, delivered from luminaire with unobstructed beam
CRI (3000K)	90+
Colour Temperatures	2700K, 3000K, 4000K
Beam Angles	15, 25, 38, 60
Ingress Protection	IP66
Warranty	Electronics = 5 years Body Cop/ SS = 10 years Body Aluminium = 5 years
Standards	AS/NZS 61046, EN60598 cUL 1838, 2108, 1598 CSA 22.2 No. 250.7, No. 250.0-08, No. 250.0 CE



PRODUCT CONFIGURATION

Please fill in appropriate codes into boxes provided



OTHER LAMP OPTIONS:

DL/H - MR16 Halogen 12V Lamp

DL/SL - MR16 LED Retrofit 12V Lamp (lamps vary by market - please refer to supplier for details)

DL/GUH - GU10 120/240V Halogen Lamp (body length increases for all GU10 lamps)

DL/GUSL - GU10 LED Retrofit 120/240V Lamp (lamps vary by market - please refer to supplier for details)

Click here for 240v Remote Power Supply Guidance Charts Click here for USA Remote Power Supply Guidance Charts



Output: 6vdc @ D3=350mA,

(104°F) ambient temperature in

110/240VAC RETRO DRIVER: Input: 120/240vac, 5 watt total

D7=700mA, D10=1050mA

(1050mA limited to ≤ 40°C

Output: 6vdc, 700mA (non

stainless steel)

(driver included)

dimming)

New Zealand

LUMINAIRE CONSTRUCTION

CNC machined from one of the following metals:

Aluminium:

Body: high corrosion resistant 63.5mm (21/2") x 10mm (3/8") aluminium.

End cap: solid aluminium 63.5mm (21/2") rod. Base and Mounting Plate (Retro™): hand spun 2mm aluminium disk. Base cast from virgin high corrosion resistant CC401 low copper aluminium alloy chromate substrate and high UV resistant polyester powder coat.

Black, Bronze, Silver Star, White, White Birch, Olive Green, Dark Grey, Corten.

Body: 63.5mm (21/2") x 10mm (3/8"). End cap: solid copper 63.5mm (21/2") rod. Base and Mounting Plate (Retro™): handspun 2mm (5/64") copper disk and forged brass

316 Stainless Steel:

Body: 63.5mm (21/2") x 10mm (3/8"). End cap: solid 316 stainless steel 63.5 (21/2")

Base and Mounting Plate: investing cast and CNC machined 316 stainless steel.

Step Lens:

10mm (3/8") extra clear, low iron, shatter resistant glass. Lifetime warranty

Gaskets:

Silicone, iron impregnated 220°C (428°F)

Mounting:

12 volt: the luminaire is mounted to the wall using two 316 stainless screws through a shallow base 28mm (11/8") in depth.

Retro™ (110/240-12volt): a mounting plate is fixed to the wall using two screws and the luminaire is fitted to the mounting plate.

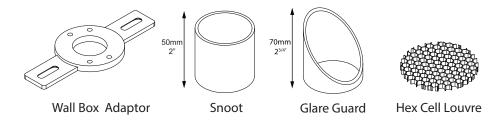
Luminaire Weight:

Low voltage Alum: 0.460kg (1lb) Cop: 1.200kg (2lb 10oz) SS: 1.080kg (2lb 6oz)

Retro™

Alum: 0.780kg (1lb 11oz) Cop: 1.680kg (3lb 11oz) SS: 1.505kg (3lb 5oz)

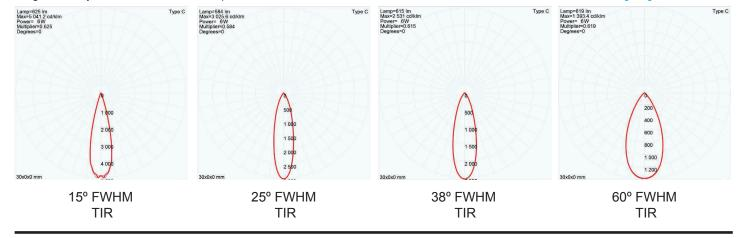
ACCESSORIES



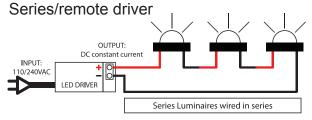
BEAM ANGLES

High efficiency PMMA TIR lenses. Field replaceable

IES files available for download: hunzalighting.com/downloads



WIRING GUIDE



Diagrams are a guide only, wire colours and polarity may change depending on fixture and country

