

# Flush Floor Lite Square

PROJECT:
TYPE:
SOURCE:
NOTES:

# PURELED SPECIFICATIONS ( € c (1) us

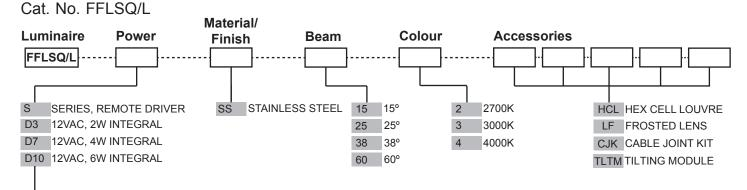


LED Chip	Cree XHP-50-2 Plug and Play field replaceable LED board	
Luminaire Output	600 Lumens @ 1050mA (6 watts), 420 Lumens @ 700mA (4 watts), 240 Lumens @ 350mA (2 watts), delivered from luminaire with unobstructed beam.	
Lumens Per Watt	100 Lumens @ 6 watts minimum, delivered from luminaire with unobstructed beam	
CRI (3000K)	90+	
Colour Temperatures	2700K, 3000K, 4000K	
Beam Angles	15, 25, 38, 60	
Ingress Protection	IP67	
Warranty	Electronics = 5 years SS = 10 years	
Standards	AS/NZS 61046 cUL 1838, 2108 CSA C22.2 No.250.7, No.250.0-08	



# PRODUCT CONFIGURATION

Please fill in appropriate codes into boxes provided



### SERIES,

stainless steel)

## **REMOTE DRIVER REQUIRED:**

Constant current driver Individual fixtures require 6vdc @ 1050mA maximum

## **12VAC INTEGRAL DRIVER:**

Hunza integrated plug and play driver (included) Input:9-15VAC. Output: 6vdc @ D3=350mA, D7=700mA, D10=1050mA (1050mA limited to ≤ 40°C (104°F) ambient temperature in

## OTHER LAMP OPTIONS:

FFLSQ/H - MR16 Halogen 12V Lamp

FFLSQ/SL - MR16 LED Retrofit 12V Lamp (lamps vary by market - please refer to supplier for details)

FFLSQ/GUH - GU10 120/240V Halogen Lamp (body length increases for all GU10 lamps)

FFLSQ/GUSL - GU10 LED Retrofit 120/240V Lamp (lamps vary by market - please refer to supplier for details)

Click here for 240v Remote Power Supply Guidance Charts **Click here for USA Remote Power Supply Guidance Charts** 



**HUNZA FACTORY** 

130 Felton Mathew Ave Auckland 1072 New Zealand

Ph: +64-9-528 9471 Fax: +64-9-528 9361 hunza@hunza.co.nz www.hunzalighting.com

INTERNATIONAL CONTACTS: http://www.hunzalighting.com/contact.php

Specifications may change without notice. This document contains proprietary inform of Hunza. Its receipt or possession does not convey an rights to reproduce or disclos

Click here for halogen specification sheet

# **LUMINAIRE CONSTRUCTION**

CNC machined from one of the following metals:

#### 316 Stainless Steel

Body: solid 316 stainless steel 63.5mm (21/2") x 9mm (3/8").

End cap: solid 316 stainless steel 63.5 (21/2") rod. Flange: 316 stainless steel 110mm (4 5/16") x 110mm (4 5/16").

Canister: 316 stainless steel 148.5 (5 7/8") x 1mm (1/16")

#### Lens:

10mm (3/8") extra clear low iron flush fit shatter resistant glass. Lifetime Warranty.

## Gaskets:

Silicone, iron impregnated 220°C (428°F)

## Mounting:

The luminaire is pushed into the canister and is held by one silicone "O" ring. The canister is then cast into concrete, concrete block, brick, etc. Maximum drive over speed 10km/h (6 mph) and maximum vehicle weight 1500kg (3300lb)

### **Luminaire Weight:**

Cop: 2.000kg (4lb 7oz) SS: 1.500kg (3lb 5oz)

## **ACCESSORIES**

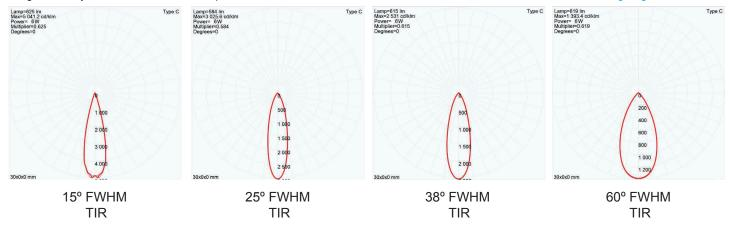


Hex Cell Louvre

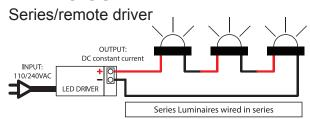
# **BEAM ANGLES**

High efficiency PMMA TIR lenses. Field replaceable

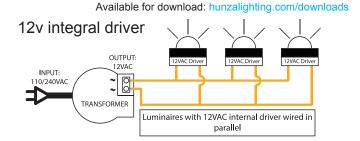
IES files available for download: hunzalighting.com/downloads



# **WIRING GUIDE**



Diagrams are a guide only, wire colours and polarity may change depending on fixture and country



Specifications may change without notification INTERNATIONAL CONTACTS:

Aug 2017